



THE INNOVATION:

REAL STONE, THIN & FLEXIBLE

Slate-Lite is an innovative **real stone veneer** that consists of an ultra-thin layer of natural stone and a backing reinforced with glass fibers or cotton.

We have developed a specialized process to extract many ultra-thin slabs from the most beautiful stone blocks in the world. Each of these slabs is a **unique piece**, **handcrafted** through **over 12 processing steps**.

Despite its lightweight nature, *Slate-Lite* retains the texture and appearance of a solid stone slab. Our stone veneer is only approximately 1.5 mm thin and even flexible.






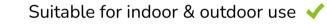












Variable sizes up to 2.800 x 1.200 mm ✓

More durable than raw stone slabs 🗸




Slate-Lite is a thin stone veneer with a fiberglass backing and a 100% natural stone surface. Despite its lightweight construction and a total thickness of only approximately 1.5 mm, it is extremely robust and durable.

Slate-Lite can be used both indoors and outdoors for wall cladding or as a backsplash in the kitchen. Even extraordinary living spaces made of stone in wet areas like bathrooms or showers are possible with Slate-Lite!



ULTRA THIN eco


The flexibility marvel



- Three-dimensionally deformable
- Cuttable with scissors
- Total thickness < 1mm







UltraThin eco+ is an extremely thin and flexible real stone decor with a cotton mat as its base.

Thanks to its lightweight and minimal use of natural stone resources, it offers an environmentally friendly solution with CO₂-efficient transportation.

The natural mat on the back enables easy processing and opens up many new possibilities for interior applications and furniture construction.

With UltraThin eco+, you can even master complex custom shapes and challenging edge areas!

The UltraThin eco+ we also use for our lampshades in HH LUX



TRANS LUCENT

Eye-catching with luminosity





- Different effects depending on the light source.
 - Variable sizes up to ✓ 2.800 x 1.200 mm
- Suitable for any light source 🗸

With our Translucent decors, we give the design a unique look, thanks to the **transparent** backing material on the backing!

The light-transmitting backside creates **unique lighting effects** when there is a light source behind the stone sheet, allowing you to create **extraordinary backlit objects!**

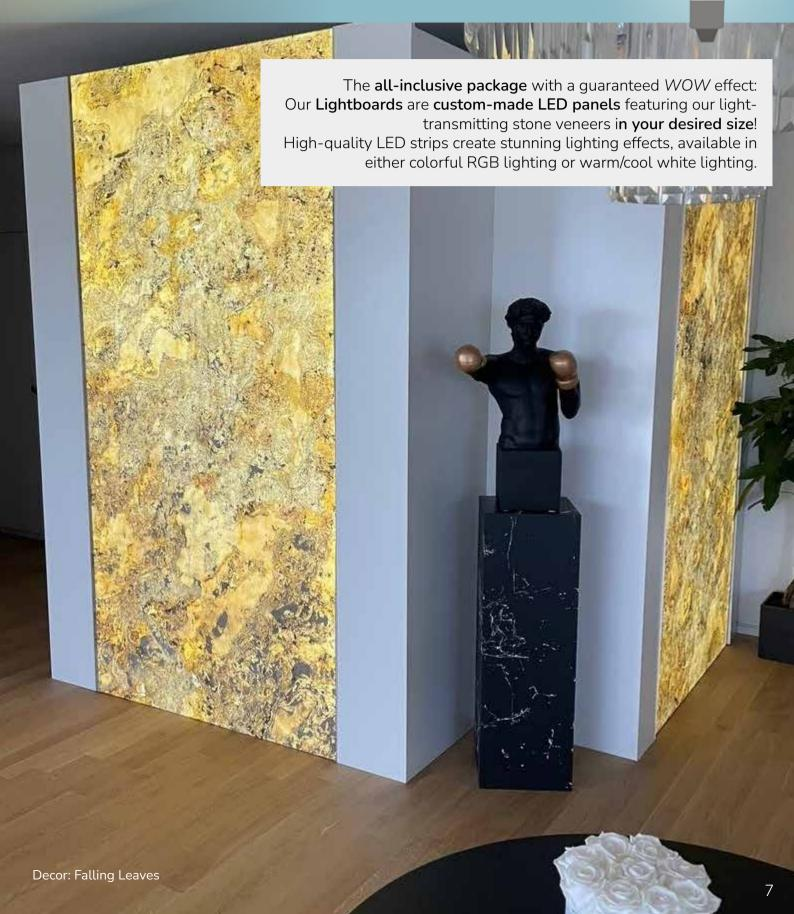
Depending on the type of light used, different effects can be achieved: you can use both cold and warm, or even colored light to create your individual stone light object.








LIGHTBOARDS READY-MADE LED PANELS IN CUSTOM SIZES





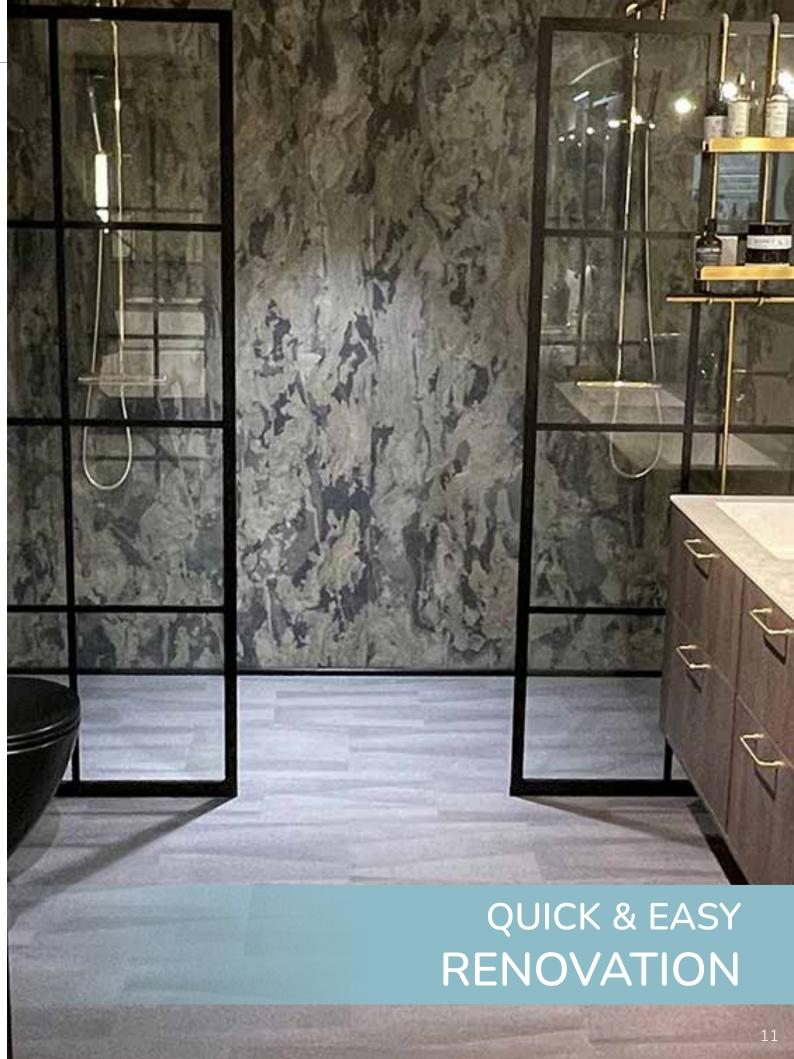


Relax in your **new wellness oasis** and enjoy the natural textures and colors of your new stone wall in the bathroom. Slate-Lite is suitable for all types of wet areas, such as **bathrooms** and **showers**, as well as **saunas** and **pool areas**!





Decors from left to right ► Terra Noir horizontal, Blanco, Silver Grey, Rustique











The kitchen is the heart of your home. Rediscover your love for your kitchen and give the kitchen **backsplash** wall or the kitchen fronts the rejuvenation they deserve!

With XXL formats, even seamless and available in custom dimensions. If needed, it can also be installed directly over old tiles.

MODERN KITCHEN DESIGN WITH REAL NATURAL STONE

- Can be installed directly over old tiles
- Customized to your desired dimensions with XXL formats
- ✓ Durable & easy to maintain



FACELIFT FOR YOUR KITCHEN: BACKSPLASHES MADE OF REAL STONE





- ✓ UV-resistant & frost-proof
- ✓ More robust than raw stone slabs
- ✓ Water-resistant & easy to maintain

Slate-Lite can easily be glued as a final top layer in an external Thermal insulation composite system on the facade!
The basic construction must be breathable.


The basic construction of the facade is carried out without any special requirements according to applicable rules and standards.









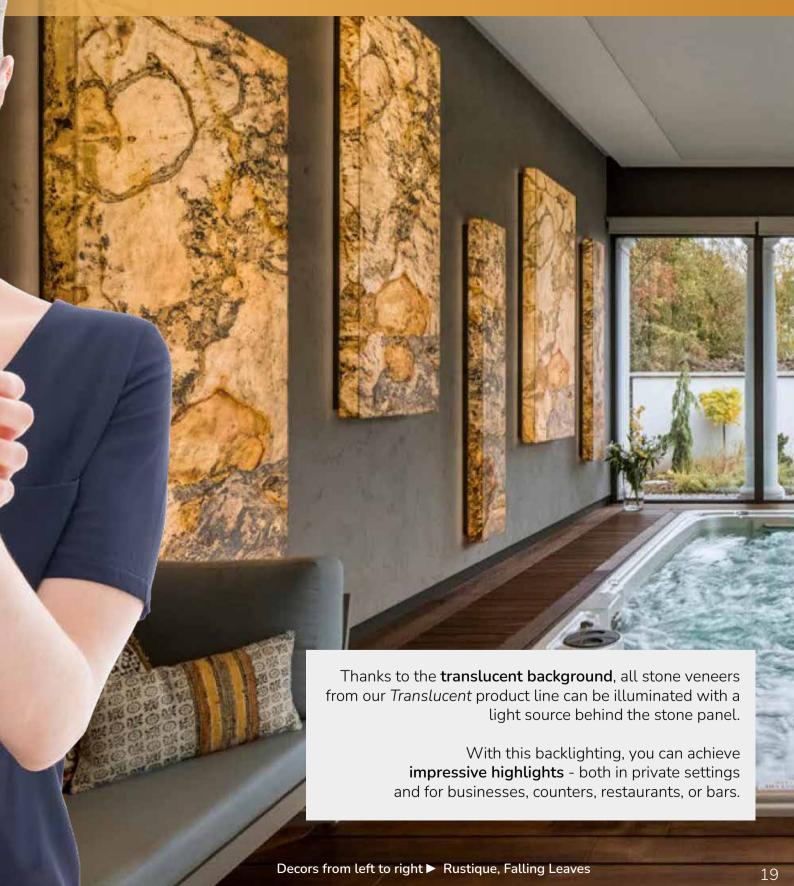









LIGHT-PERMEABLE STONE: BECOME A LIGHT DESIGNER!











Decors from left to right ► Falling Leaves



LIGHT & STONE:

THE PERFECT COMBINATION WITH **ENDLESS POSSIBILITIES!**

TRANS LUCENT / STONE


all lighting projects where


provided, depending on the size of the lighting object. Stoneboards are the ideal illuminate large, flat surfaces without the need for

Due to the increased material thickness, no











One light source diverse lighting effects!

behind the translucent

Everything is possible!









- ✓ Heat resistant up to 120°C / 248°F
- ✓ Fire class up to Cs3d0
- ✓ Robust & easy to maintain

WARM DESIGN FOR COLD DAYS





Slate-Lite standardly has the Fire-EU class Cfl-s1 (according to EN 13501-01 for floor coverings) or B1 (according to DIN 4102).

Upon request, *Slate-Lite* is also available in a special composition with the fire class **Cs3d0**!



MODERN FIREPLACES: FIREPLACE CLADDINGS & BACKSPLASHES



Slate-Lite is not only an eye-catcher but also robust enough to withstand high temperatures.



* BRIGHT COLLECTION

Light and friendly is the motto of the ,Bright Collection:

Whether smooth and with few patterns or with expressive lines and grain patterns

- a comfortable atmosphere is guaranteed with all decors here.
























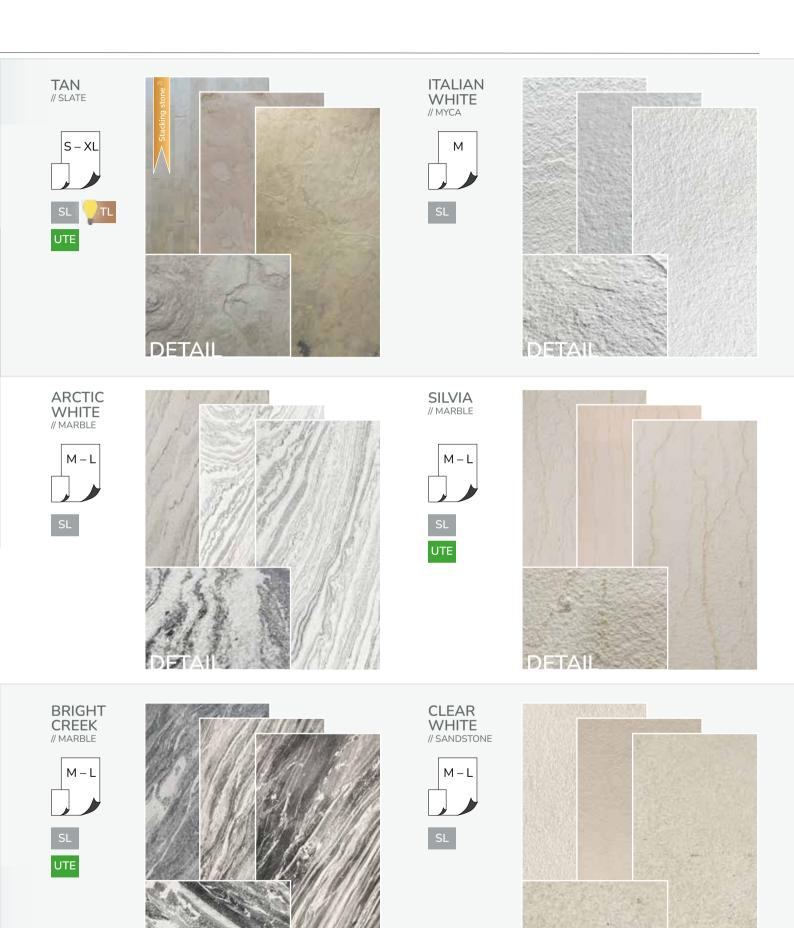




DID YOU KNOW?

with our *Translucent* line!





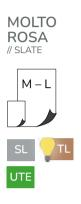


* COLOUR COLLECTION

For those who prefer something more eye-catching, our, Colour Collection' offers a variety of possibilities: Vibrant colors and expressive textures liven up any space and provide exciting design options.







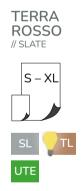

















DID YOU KNOW?Create unique lighting effects with our *Translucent* line!

Image Example: TERRA ROSSO















RAINBOW // SANDSTONE









PINK LIMESTONE // LIMESTONE





RED SAND // SANDSTONE


















SILVIA VEIN // MARBLE










* SHINY COLLECTION

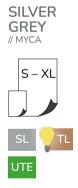
For more sparkle in your life: The decors in our ,Shiny Collection' reflect light thanks to the natural quartzite content in the stone, creating a truly shiny atmosphere.




















DID YOU KNOW? with our *Translucent* line!











































* STRUCTURE COLLECTION

The decors in our ,Structure Collection' all feature bold textures and grain patterns on the stone surface. Together with the intense colors, it's the perfect choice for those who prefer something more robust and rough.





































DID YOU KNOW?

with our *Translucent* line!















UTE



MONSOON BLACK // MARBLE



SL









UTE



VERDE // MYCA













* DARK COLLECTION

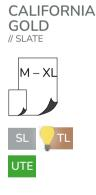
Timelessly classic and elegant: The decors in our ,Dark Collection' create perfect contrasts and seamlessly blend into any style of interior design. For design statements with style!



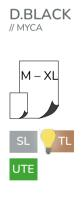
















DID YOU KNOW?

Create unique lighting effects with our *Translucent* line!

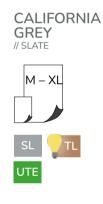
Image Example: RUSTIQUE



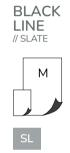




















MOUNTING: EASIER THAN YOU THINK!

Thanks to the low overall thickness of the material, *Slate-Lite* can be installed in just a few simple steps. Whether it's cutting, adhesive application, or protecting against extreme stress - our stone veneers can be assembled by non-professionals as well!

CUTTING

Cut the stone veneer to the appropriate size if necessary. This can be done using a hand saw, table saw, multitool, or laser.



PROTECTION

Depending on the application location, apply impregnation or sealing with a short-nap roller.



ADHESIVE

Apply an appropriate adhesive evenly on the mounting surface or the back of the material.



INSTALLATION

Position the stone veneers at the desired location and press them in place.

DONE, THAT'S IT!



STONE TYPES, AND SIZES

CHARACTERISTICS



Slate-Lite is handcrafted from natural layered stone.

► Each stone sheet is a unique masterpiece! ◀

Color variations in individual sheets, quartz veins running through the stone, or natural cracks and structural changes are qualities of the 100% natural stone surface.

Nevertheless, our **5 types of stone** have some basic characteristics and features that are core attributes of each stone type:

SLATE

Our multicolor slates typically have a slightly softer stone surface and impress with their rich colors as well as constantly changing patterns and textures

MICA/Myca

Mica typically has a slightly rougher surface with homogeneous patterns. A special eye-catcher is the shine effect created by the natural quartzite content in

LIMESTONES

Our limestones impress with a smoother surface and relatively homogeneous patterns and textures

SANDSTONES

Sandstones stand out with a slightly rough, somewhat grainy surface featuring subtle height variations and partial, smaller protrusions with greater overall thickness..

MARBLE

The split-rough surface with strong veining and protrusions on the surface is the core characteristic of marble. Constantly changing patterns and partial structures with greater overall thickness create an exciting overall appearance.

S-XL						
	300 x 600 mm	1.200 x 600 mm	1.220x 610 mm	2.400 x 1.200 mm	2.800 x 1.200 mm	Custom size
	S	М		L	XL	
SLATE LITE	~	_	~	~	~	~
ULTRA THIN	_	_	~	✓	_	✓
TRANSLUCENT	-	-	~	✓	_	~
ULTRA THIN TRANSLUCENT	-	_	~	✓	_	~
STONE BOARDS	-	_	_	~	-	~



ACCESSORIES











CARE

SPECIAL CLEANER

Removes adhesive residues 250 ml / 1.000 ml 8.45 fl oz / 33.8 fl oz





CARE

AKEMI OIL AND GREASE REMOVER

Removes oil and grease stains 250 ml / 8.45 fl oz





PROTECTION

SPECIAL IMPREGNATOR

Protection against oil, grease, and water stains 1.000 ml / 33.8 fl oz





PROTECTION

SPECIAL PROTECTION

Weatherproof impregnation with beading effect 250 ml / 1.000 ml 8.45 fl oz / 33.8 fl oz





PROTECTION

2C-PROTECTION FURNITURE

Specifically designed for furniture processing 625 ml / 3.125 kg 21.13 fl oz / 110.23 fl oz



600 ml / 20.28 fl oz

15 kg / 529.10 fl oz

7 kg / 246,91 fl oz



PROTECTION

EXTREME PROTECTION

Sealing for high usage areas like kitchen & bathroom $1,2 \, \text{kg} / 2,4 \, \text{kg} / 4,8 \, \text{kg}$ 42.32 / 84.65 / 169.31 fl oz





ADHESIVE

SLATE-LITE EXTREME ADHESIVE

Slate-Lite adheres both indoors and in outdoor and wet areas



SLATE LITE (B3) ULTRA THIN.

(A2

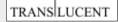




ADHESIVE

TRANSLUCENT CRYSTAL CLEAR

Invisible adhesive bonds for Translucent



600 ml / 20.28 fl oz



ADHESIVE

INSTANT ADHESIVE

Super glue with activator spray for fixing troublesome spots

> 150 ml / 20 g 5.07 / 0.70 fl oz



We continuously optimize our products, so it's possible that individual accessories may have been replaced since the printing of this catalog. We always guide and support on the products, so you get the right product for you projects.

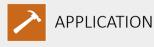
We have datasheets and guidelines for all our products.



HRANIFIX PREMIUM

Spray contact adhesive





ADDITIONAL ACCESSORIES

Cold wax for edge processing Natural stone silicone





APPLICATION

PROCESSING TOOLS

A2/B3 notched trowel Finishing spatula Sausage caulking gun Short pile rollers/roller frames





MOLDING PROFILES

CONNECTING PROFILES

PROFILE

4,8 x 3,0 x 34 x 2.500 mm

END PROFILE

4,8 x 2,0 x 32 x 2.500 mm

EXTERNAL CORNER PROFILE

30 x 5,0 x 40 x 2.500 mm

INTERIOR CORNER

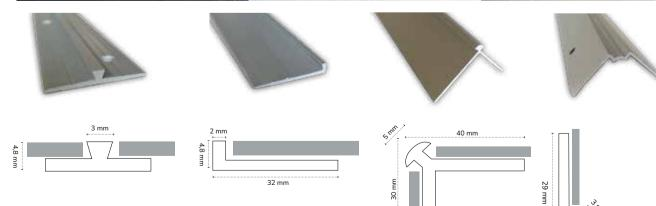
29 x 3,0 x 29 x 2.500 mm

29 mm

BLACK

SILVER

STEEL





WE LOOK FORWARD TO MAKING YOUR DREAMS COME TRUE!

